

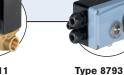


Ultrasonic level measuring device, non-contact

- For level measurement up to 8 m
- 4... 20 mA/Hart 2 wires
- Suitable for solids
- ATEX approvals

Type 8177 can be combined with...





Type 8611


Universal process controller eCONTROL on a valve

Process controller

The Type 8177 is a non-contact ultrasonic level measuring device designed for continuous level measurement in open or closed vessels.

The unit is suitable for liquids, but also for solids, in virtually all industries, particularly in water and waste water management.







PLC

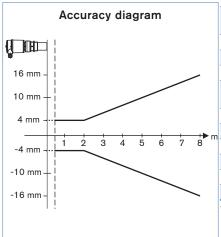
Type 8802-GB

Classic control valve system

Type 8644 Valve islands

General data	Ge	ner	al d	data	ı
--------------	----	-----	------	------	---

Materials	
Housing	PBT, Stainless steel 316L (1.4404)
Cover	PC
Seal ring	EPDM
Ground terminal	Stainless steel 316Ti/316L (1.4571/1.4435)
Wetted parts	
Process connection, transducer	PVDF
Process seal	EPDM
Display	LCD in full dot matrix
Process connection	Thread G2" or NPT2"
Max. torque mounting boss	25 Nm
Electrical connection	Cable glands M20 x 1.5
Measuring value	Distance between lower edge of the transducer and product surface
Dead zone	0.4 m
Measuring range	0.4 to 8 m (for liquids)
	0.4 to 3.5 m (for solids)
Process temperature	-40 to +80°C (-40 to 176°F)
Vessel pressure	-0.2 to 2 bar (-2.9 to 29.02 PSI) (-20 to 200 kPa)
Vibration resistance	Mechanical vibrations with 4 g and 5 100 Hz




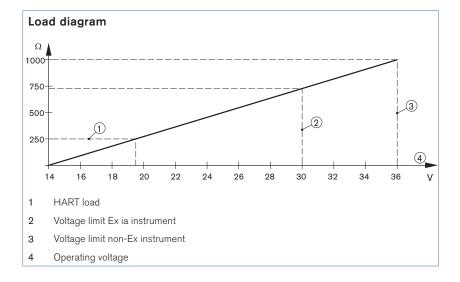
Dead zone	0.4 m
Measuring range	0.4 to 8 m (for liquids)
	0.4 to 3.5 m (for solids)
Process temperature	-40 to +80°C (-40 to 176°F)
Vessel pressure	-0.2 to 2 bar (-2.9 to 29.02 PSI) (-20 to 200 kPa)
Vibration resistance	Mechanical vibrations with 4 g and 5 100 Hz
Temperature coefficient	0.06%/10K (Average temperature coefficient of the zero signal -
	temperature error)
Resolution	max. 1 mm
Frequency	55 kHZ
Interval	> 2 s (dependent on the parameter adjustment)
Beam angle at 3 dB	11°
Adjustment time ¹⁾	> 3 s (dependent on the parameter adjustment)
Accuracy	< 0.2% or ± 4 mm (see diagram)
1) Time to output the correct level (with max. 10	% deviation) after a sudden level change.

¹⁾ Time to output the correct level (with max. 10% deviation) after a sudden level change.



Electrical data		
Operating voltage	14 - 36 V DC or 14 - 30 V DC (Ex ia instrument)	
Permissible residual ripple	< 100 Hz: Uss < 1 V	
	100 Hz 10 kHz: Uss < 10 mV	
Output signal	4 20 mA/HART	
Resolution	1.6 μΑ	
Fault signal	current output unchanged; 20.5 mA; 22 mA < 3.6 mA (adjustable)	
Current limitation	22 mA	
Load	see load diagram	
Damping (63% of the input variable)	0 999 s, adjustable	
Environment		
Ambient temperature		
with display, adjustment elements	-20 to +70°C (-4 to 158°F) (operation and storage)	
Relative humidity	Max. 75% (operation), max. 85% (storage); without condensation	
Standards and approvals		
Protection	IP66/IP67 with M20 x 1.5 gland mounted and tightened	
Overvoltage category	III	
Protection class	II	
Standard		
EMC	EN61326	
Security	EN61010-1	
NAMUR	NE 21; NE 43	
Approvals	ATEX ²⁾ : EN50014; EN50020; EN50284	
Specifications Ex		
😉 - Protection	Categories 1/2G or 2G	
ⓑ - Certification	Ex ia IIC T6	
Conformity specifications ²⁾		
Operating voltage Ui	30 V	
Short circuit rating li	131 mA	
Power limitation Pi	983 mW	
Ambient temperature	-20 to +41°C (-4 to 105.8°F) (dependent on categories)	
Internal capacity Ci	negligible	
Internal inductivity Li	negligible	

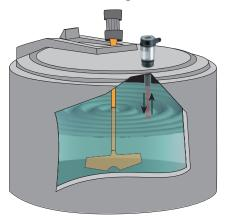




burkert

Target applications

Continuous level measuring for fluids and solids




Distance measuring



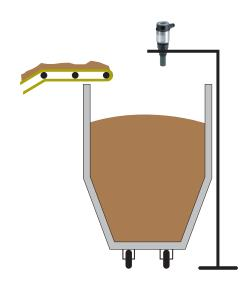
Open basins

A typical application for the 8177 ultrasonic measuring device is level measurement in open basins. Products such as rain water or sewage water, i.e. with impurities. Here is where the advantages of non-contact measurement with the 8177 come into their own: simple and maintenance-free. The degree of pollution of water or an accumulation of mud in the basin is not important, because the 8177 measures the surface.



■ Sludge container

In sewage treatment plants, the accumulated sludge is dewatered and transported via conveyor belts to containers. The 8177 measuring device measures the filling of the container. An empty container can thus be readied in good time before the max. level is reached.



Principle of operation

The transducer of the ultrasonic measuring device emits short ultrasonic pulses, at 55 kHz to the measured product. These pulses are reflected by the medium surface and received by the transducer as echoes. The running time of the ultrasonic pulses from emission to reception is proportional to the distance and hence to the level. An integrated temperature sensor detects the temperature in the vessel and compensates the influence of temperature on the signal running time. The determined level is converted into an output signal and transmitted as a measured value.

The measuring device is adjusted with the display/configuration module.

The entered parameters are generally saved in the measuring device Type 8177. Optionally, parameters may also be uploaded and downloaded with the display/configuration module.

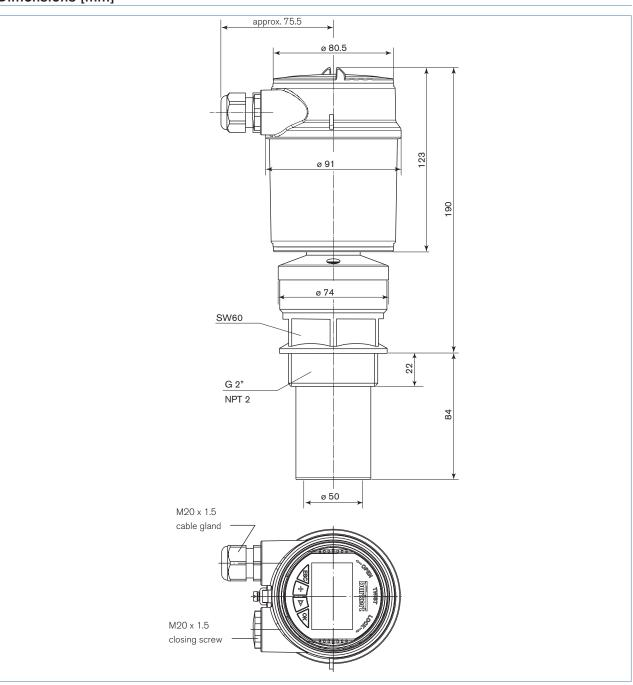


Set up with display/configuration module

The display/configuration module can be inserted into the measuring device and removed again at any time. It is not necessary to interrupt the power supply. The measuring device is adjusted via the four keys of the display/configuration module.



Dimensions [mm]





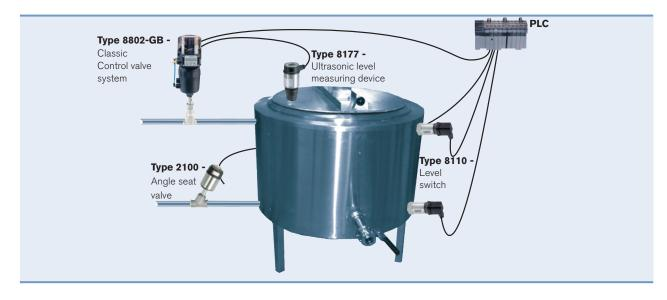
Ordering chart for compact measuring device Type 8177

				Item no.	
Specifications	Operating voltage	Output	Electrical connection	with display/ configuration module	without display/ configuration module
G2" mounting thread	14 - 36 V DC	4 20 mA/HART (2 wires)	Cable gland M20 x 1.5	558 224	559 243
NPT2" mounting thread	14 - 36 V DC	4 20 mA/HART (2 wires)	Cable gland M20 x 1.5	558 225	559 244
Ex version - ATEX approval G2" mounting thread	14 - 30 V DC	4 20 mA/HART (2 wires)	Cable gland M20 x 1.5	558 226	559 245

Ordering chart - accessories for measuring device Type 8177 (has to be ordered separately)

Specifications	Item no.
Set with 2 reductions M20 x 1.5/NPT1/2" + 2 neoprene flat seals for cable gland + 2 screw-plugs M20 x 1.5	551 782
Set with a display/configuration module, a transparent cover and a seal ring	559 279
Set with a transparent cover and a seal ring	561 006

Interconnection possibilities with other Bürkert devices



*To find your nearest Bürkert office, click on the orange box \rightarrow

www.burkert.com

In case of special application conditions, please consult for advice.

Subject to alteration.
© Christian Bürkert GmbH & Co. KG

1412/8_EU-en_00895005